Worksheet 1: Phonics

Name:	Date:
The long vowel sound /igh/ can	be spelt 'y'.
I. Read the following words out le	oud:
my by	try fly why sky
2. Write the words in a list below	and highlight the /igh/ sound.
3. Write a sentence for each work	d.

Worksheet 1: Phonics - continued

Name:	Date:	

Spelling rule:

I fly. She flies.

4. For a verb ending in y, change y to 'i' and add the suffix 'es'. Write the words in the table below.

Word	Change 'y' to 'i' and add 'es'
I fly	Не
I cry	She
I try	She
I supply	Не

5. Complete the words.

I fly. The bird fl_____ over the tree tops.

I cry. The baby cr_____ when he is hungry.

I try. The girl tr_____ to lift the box.

I supply. The teacher suppl _____ all the pens.

Worksheet 1: Phonics - continued

The long vowel sound /oa/ can be spelt 'ow'.

6. Read the following words out loud then write them two times. Highlight the /oa/ sound.

	Write it and highlight	Write it and highlight
low		
own		
show		
follow		
slow		
window		

7. Underline the spellings of the long vowel sound /oa/ in the following story.

Patty was in her cozy bedroom, sitting on her low bed near the window. She got an idea to put on a show. Billy, her cat, always followed her, so he needed to be part of the show.

Worksheet 2: Comprehension

Nai	me: Date:
I. A	nswer the questions about Pie in the sky.
a.	What does Patty think Dad will cook for dinner?
b.	What does Bill always add to his pie?
C.	Who tries to grab the pie first?
<u>d</u> .	What is the name of the street they run under?
e.	Where do all the pies go?
f.	What do the pies spell in the sky?
g.	Name two sorts of pie in the sky.
h.	Name three sorts of dessert pies in the story.
<u>i.</u>	What kind of dessert pie did Patty want?
j.	What topping does Dad think is the best for a dessert pie?
k.	What topping does Bill think is the best for a dessert pie?

Worksheet 2: Comprehension - continued

Name: Date:

2. Draw a line from each word to the correct meaning.

groan natural stream of water

creek deep moaning sound

cutlery unfriendly sound an animal makes

growl things that you eat with

spectacular eat

munch feeling of wanting to eat something

appetite wonderful and amazing

3. Add the suffixes 's', 'ed' and 'ing' to the end of the word 'growl'.

growl unfriendly sound an animal makes			
-s Present tense: I growl. It	-ed Past tense: It has already happened.	-ing Present tense: It is going on right now.	


Worksheet 2:	Com	prehension	- continued
--------------	-----	------------	-------------

Name: Date:		ate:		
4. Add the suffixes 's', 'ed' and 'ing' to the end of the word 'groan'.				
groan deep moaning sound				
-s Present tense: I groan. It	-ed Past tense: It has already happened.	-ing Present tense: It is going on right now.		
5. Write a short story using the vocabulary words below. groan munch spectacular growl appetite creek				


Worksheet 3: Maths

Name:	Date:

1. Divide the pie into two equal parts.




2. Divide the pie into three equal parts.




Worksheet 3: Maths - continued

Name:	Date:

3. Divide the pie into eight equal parts.



4. Divide the pie into four equal parts.

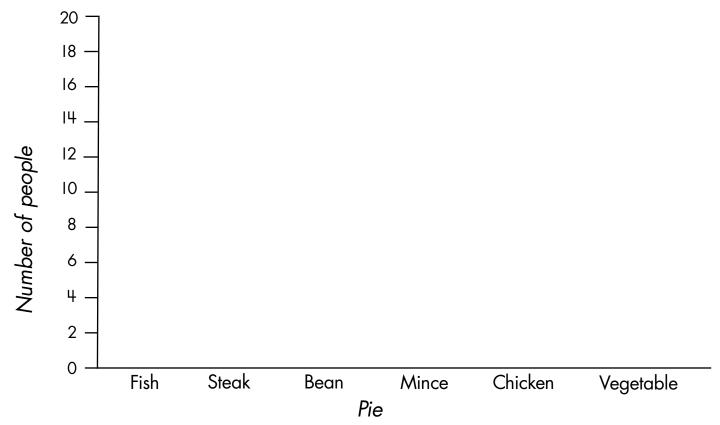


Worksheet 3: Maths - continued

5. Do a survey to find out which pie is the most popular in your classroom. Ask students in your classroom which pie is their favourite of the choices. Complete the tally chart. This will show you which is the most popular pie.

Pies	Number of children
Fish pie	
Steak pie	
Bean pie	
Mince pie	
Chicken pie	
Vegetable pie	

6. Create a bar graph to display your data.



Worksheet 4: Creative Writing

I. The Ancient Egyptians were the first to invent a dish close to what we know as a pie today. It was a honey filling covered in a crusty cake made from oats, wheat, rye or barley. A recipe for chicken pie was also discovered on a tablet carved more than 4,000 years ago.

Design your own pie filling, sweet or savoury. What special ingredients or flavouring would you put into your pie? Write your pie fillings in the pie shape below. You can decorate the pie, too.

